

ideal lux DON SP1 BIG


 Това осветително тяло е съвместимо с крушките от енергийни класове:

A++  
A+  
A  
B  
C  
D  
E

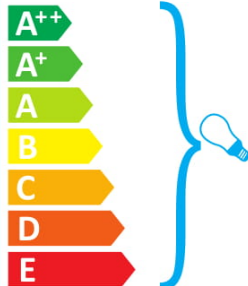



874/2012 

ideal lux DON SP1 BIG


 Toto svítidlo je kompatibilní se žárovkami energetické třídy:

A++  
A+  
A  
B  
C  
D  
E

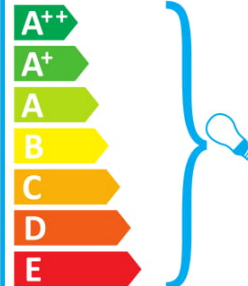



874/2012 

ideal lux DON SP1 BIG


 I dette lysarmatur kan anvendes lyskilder i energiklasser:

A++  
A+  
A  
B  
C  
D  
E

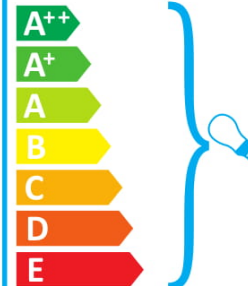



874/2012 

ideal lux DON SP1 BIG

 Sellesse valgustisse saab panna järgmiste energiklasside lampe:

A++  
A+  
A  
B  
C  
D  
E



874/2012 

ideal lux DON SP1 BIG


 Valaisimessa voidaan käyttää seuraaviin energialuokkiin kuuluvia lampuja:

A++  
A+  
A  
B  
C  
D  
E

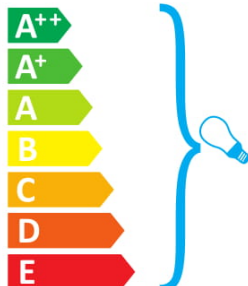



874/2012 

ideal lux DON SP1 BIG


 Ce luminaire est compatible avec des ampoules des classes énergétiques:

A++  
A+  
A  
B  
C  
D  
E

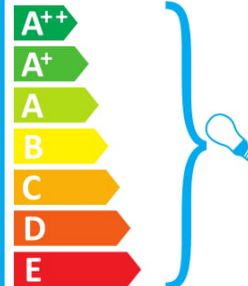



874/2012 

ideal lux DON SP1 BIG


 Το φωτιστικό αυτό είναι συμβατό με λαμπτήρες ενεργειακής τάξης:

A++  
A+  
A  
B  
C  
D  
E

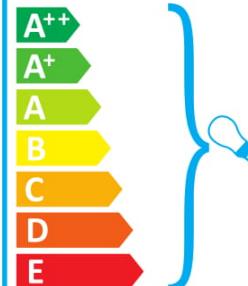



874/2012 

ideal lux DON SP1 BIG


 This luminaire is compatible with bulbs of the energy classes:

A++  
A+  
A  
B  
C  
D  
E




874/2012 


ideal lux DON SP1 BIG

 Questo dispositivo è compatibile con lampadine di classi energetiche:


A++  
A+  
A  
B  
C  
D  
E

874/2012 


ideal lux DON SP1 BIG

 Šis gaismeklis ir saderīgs ar šādu energoefektivitātes klašu spuldzēm:


A++  
A+  
A  
B  
C  
D  
E

874/2012 


ideal lux DON SP1 BIG

 Šviestuvā galima naudoti su šių energijos klasių lemputėmis:


A++  
A+  
A  
B  
C  
D  
E

874/2012 


ideal lux DON SP1 BIG

 Din l-unità tad-tidwil hija kumpatibbli mal-bozoz tal-klassijiet tal-enerġija:


A++  
A+  
A  
B  
C  
D  
E

874/2012 


ideal lux DON SP1 BIG

 In deze armatuur passen lampen van energieklassen:


A++  
A+  
A  
B  
C  
D  
E

874/2012 


ideal lux DON SP1 BIG

 Oprawa jest przystosowana do żarówek o klasach energetycznych:


A++  
A+  
A  
B  
C  
D  
E

874/2012 


ideal lux DON SP1 BIG

 Candeeiro compatível com lâmpadas das classes energéticas:


A++  
A+  
A  
B  
C  
D  
E

874/2012 


ideal lux DON SP1 BIG

 Acest corp de iluminat este compatibil cu becurile din clasele energetice:

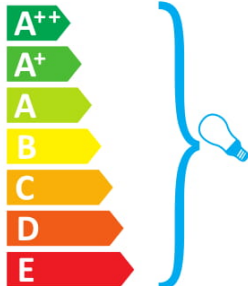
A++  
A+  
A  
B  
C  
D  
E


874/2012 

ideal lux DON SP1 BIG


 Toto svietidlo je kompatibilné so žiarovkami energetických tried:

A++  
A+  
A  
B  
C  
D  
E



874/2012 

ideal lux DON SP1 BIG

 Ta svetilka je združljiva s sijalkami naslednjih energijskih razredov:

A++  
A+  
A  
B  
C  
D  
E



874/2012 

ideal lux DON SP1 BIG


 Esta luminaria es compatible con bombillas de las clases energéticas:

A++  
A+  
A  
B  
C  
D  
E

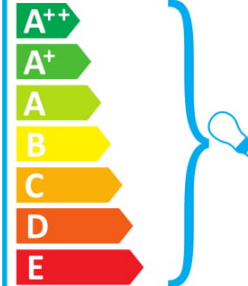



874/2012 

ideal lux DON SP1 BIG


 I denna ljusarmatur kan lampor i följande energiklasser användas:

A++  
A+  
A  
B  
C  
D  
E

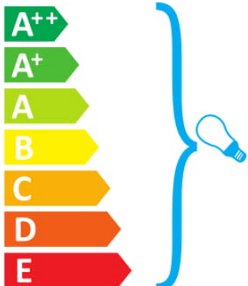



874/2012 

ideal lux DON SP1 BIG


 Diese Leuchte ist geeignet für Leuchtmittel der Energieklassen:

A++  
A+  
A  
B  
C  
D  
E

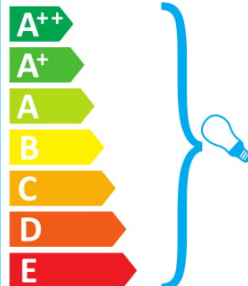


874/2012 

ideal lux DON SP1 BIG

 A lámpatest a következő energiaosztályú égőkkel tud működni:

A++  
A+  
A  
B  
C  
D  
E



874/2012 